

Jabra pro 9470 Battery Replacement

This is a quick guide on replacing the headset Battery.

Written By: Dan Dunham






Mako Driver Kit - 64 Precision Bits (1)

Step 1 — Battery




 Check out this short video and I will explain why I fixed it and how to do the fix

Step 2




Order the battery

Step 3




remove the headset shell

Step 4



• replace battery by unplugging it from the circuit board and replacing with the new one

Step 5



• reassemble, charge and test.

Step 6



Insert wisdom here.

To reassemble your device, follow these instructions in reverse order.